Take Action today!

Rainwater Harvesting

Don't let the tap run while you're brushing your teeth!

The water that falls from the sky when it rains is a valuable resource. This water can be used for many purposes such as watering plants, washing floors, and flushing toilets. Visit www.nahrim.gov.my to find out more.



Reuse and recycle

Grey water from bathroom and kitchen sinks can be treated at home! constructing wetland cell, you can treat grey water into clean water again, and use that water water the garden plants, wash the floors or flush toilet bowls.

Cut

down the number of

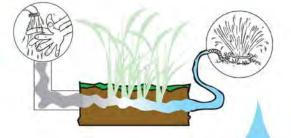
showers you

have and try to

make it a quick

one!

not to wash your car so often! And when you do, use a pail and not a hose!



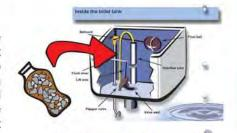
Out with the old, in with the new

Install dual-flush toilets. water-efficient showerheads. flow restrictors for taps and other water efficient appliances!

Wait for a full-load of clothes before you run your washing machine

A MUST DO !!

A simple and cost-effective way of reducing the amount of water per flush, is to place a bottle filled with something heavy like sand or gravel and place it in the water tank behind the toilet bowl. This will displace the water and less water will fill up in the tank for flushing!



water per flush. New systems only require 6 litres of water

For more information please contact us at:



water auditing

Where does your water come from? What is your water being used for? Where does your waste water go?





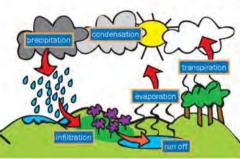
Danida

Introduction

Water auditing is a way of looking at how all the water at a given site is being used - the quantity and the quality of the water coming in and out and how it can be used more efficiently. It will also identify other alternative sources and uses for water.



Why is it important?



It is important to do water audit for all the places that utilize water because clean water is a very precious and finite resource. We cannot create new water, so all the water on earth is constantly being recycled. If we continue to use water the way we do today, there may be no clean water in the future for our consumption and activities. Imagine if there was no clean water to drink, bath or wash our faces? A water audit will tell us where we can save water and also how we can re-use different types of water, rather than using clean, treated water for all our activities. This will then lead to sustainable usage of water.

Types of water auditing

There are 3 different aspects of water auditing:

1. Water Source Quality

Water quality refers to the 'Cleanliness' of the drinking water source. It can be measured by looking at 3 different aspects:

- Physical: presence of rubbish/smell etc.
- -Chemical: pH, BOD, COD, DO
- Biological: diversity of living organisms such as invertebrates and fish

3. Water Mapping

This involves mapping out all your sources of water, and where it is going to. It can be done in your school, house, and office building. With this knowledge, you can think about how you can re-do your pipes to carry certain types of water so that its not all wasted.

2. Water Quantity

This is the measure of how much water you are using in your house/building. By measuring and timing the water flow from each appliance, you can measure how much water is used each time. By doing this, you will realize how much water you are actually using in your daily life.



do - it - yourself water audit!

Know your history

Look at all your previous monthly water bills and observe what your usage trends have been. Has it been increasing? If so, why? Have you been using water unnecessarily?



Keep track!

Take a look at your monthly water bill and keep track of how many litres of water you are using every month! If the bill seems to be higher than usual, and there wasn't any events out of the ordinary, then you may have a leak somewhere.



measure away!

Measure how much water is used for each appliance so that you are aware of how much water you are using each time. Also record the number of taps, showers and hoses you have so that you can estimate the water use in each part of your house/office.

Identify where your water is coming from, and how much you receive from each source. This could be rainwater or surface runoff. Apart from using your tap water for everything, are there any other sources of water you can use?

example. you could use rainwater wash vour floors and flush toilet YOUR bowls instead of using treated tap water.





Sources of water

Check for

Leaking taps and pipes can waste hundreds of litres of water in one day! Find them and get fixed them immediately to save yourself wasting water...and money!

Acknowledgement: We acknowledge the sources of some illustrations and photos used in this brochure.